

GP Shielded room filters

Current Ratings: 3,6,10,16,25,32,50,63,80,100,200,225, 400, 600, 1000+ AMPS. Operating Voltage: Single Phase, Two Phase & Three Phase. 230V to 520VA.C.


The GP (general performance) filter range are designed and tested for shielded room requirements, for attenuation from 100kHz – 1GHz at 60dB, this range of filters will also keep attenuating up to 40GHz and beyond.

Shielded rooms require high levels of attenuation to ensure no conducted / radiated emissions are either imported or exported from the room. The filters come in 2, 3 or 4 line formats and have current ratings up to 3000Amps per phase. Transient suppression can be added as an option to the filters to give protection against induced transients from EMP sources.

The filters are housed in steel enclosures that are then plated & painted for protection.



- Shielded enclosures
- IT installation
- Computer rooms
- Banks
- Military installations
- Assists compliance with the EMC directive
- State of the art technology ensures superior performance
- Competitively priced
- Compact size Reduced weight Cost effective component





TECHNICAL ADVANTAGES

- High current capability Micro size
- High common & differential mode insertion loss
- Improved low frequency performance
- Optional input transient suppression to suit application

Technical Specifications

Current (Amps)	No of Lines	Max Voltage / Frequency		Max AC Volt Drop @ Full Load	Typical Earth Leakage mA (Worst Case)		Inductance Per Line (Typical)	Energy Absorption	Storage Temp Range	Operating Temp.	Temp Rise @ Full Load	Termination Type		Weight (Kg) (approx) (GP filters)		BOX STYLE	
		2 LINE	3 / 4 LINE		Std	LE	400 Hz	mH	(Typical)				2 Line	4 Line	2 Line	4 line	
3					100	10	100	7	50J Optional				МЗ	МЗ	4	10	А
10					100	10	100	5	75J Optional				МЗ	МЗ	5	10	А
16	2/3/4	275V AC	520V AC	<1V/Line	250	10	250	3	75J Optional	-25 ~ +85°C	-20 - +50°C	<35°C	M5	M5	9	10	В
32					500	20	500	2	75J Optional				M5	M5	9	10	В
63					1000	20	1000	0.7	150J Optional				M5	M5	26	20	В
100					1000	20	2000	0.3	150J Optional				M10	M10	29	30	С
200					1000	20	2000	0.15	200J Optional				M10	M10	39	42	С
400					1000	20	2000	0.20	200J Optional				M10	M10	42	45	D

STANDARDS

The GP range of filters are built in accordance with the relevant BS, VDE, UL, CE & CSA safety standards. This range also conforms to MIL-STD 220A and the electrical characteristics of Mil-F-15733.

All Total EMC Products filters & power supplies are designed to meet the latest requirements for Health and Safety, Particularly EN 60939-2-2005.

REGULATIONS

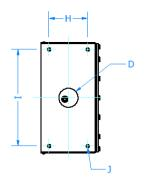
From the 15th of December 2004 all electrical/electronic apparatus - with few exceptions - sold or taken into service within the European Community must comply with the essential requirements of the EMC directive 2004/108/EC. Failure to do so is a criminal offence in the U.K.




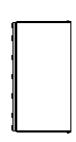
Dimensional Data

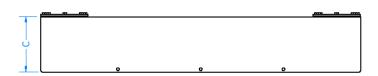
STANDARD FILTERS

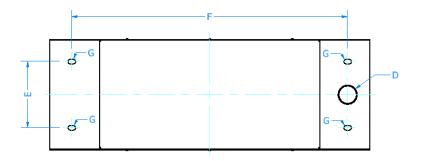
BOX STYLE GP	A mm	B mm	Cmm	D mm	Emm	F	G m	H	l mm	J mm
А	450	180	75	21	140	360	6.5	55	145	M4
В	580	200	100	35	120	500	8.5	70	175	M4
С	750	410	120	53	210	640	10.5	80	350	M6
D	970	510	200	65	300	840	12	157	460	M6





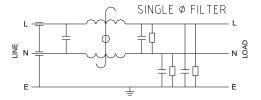


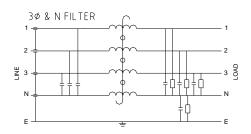




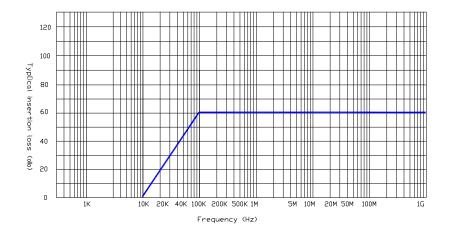


Schematics





Performance characteristics insertion loss curves



Additional Options - EMC Threaded bulkhead Gland

Total EMC are able to supply EMC Glands with the filter, please call to find out more Information and costings.

Part number / Ordering information

Example: 016/3/GP/- (This is a 16A 3 line GP unit with no protection)

In addition to the standard range of filters & power supplies, Total EMC Products specialize in the design and manufacture of filters to suit your specific requirements.

Due to continuous development Total EMC Products Ltd reserve the right to amend any information contained within this datasheet without prior notice.

© 10/2012 Total EMC Products Ltd. E & OE The contents of the datasheet must not be copied by any means without prior written agreement.